Closing Workshop of the Weather and Climate Information Services for Africa (WISER) Pan-Africa Component

9-10 December 2021 | Nairobi, Kenya





United Nations Economic Commission for Africa





Adaptation strategies of dairy women cooperatives to climate change in Benin, Niger, Burkina-Faso and Mali (West Africa) Marthe Montcho, PhD ¹Laboratory of Applied Ecology, University of Abomey-Calavi, Benin ²National University of Agriculture, Ketou, Benin

WISER

United Nations Economic Commission for Africa

Relevance of this research

- In many West African countries, dairy production has become vulnerable due to climate variability and increasing milk production is currently a major concern. (Oudet, 2005; Millogo et al, 2018).
- □ In Burkina Faso as in most west Africa countries, milk production is higher during the rainy season compare to dry season (Ouédraogo et al, 2016).
- In Benin, the low level of milk productions forces Benin to import about 40,000 tons of milk per year, which results in loss of foreign exchange estimated at 10 billion FCFA each year (FAO, 2012).
- Several studies indicate economic loss resulting from spoilage of milk due to increasing temperature (Aklilu et al., 2013). The quantity of sour milk is increasing every year in spite of various efforts to reduce it (Millogo et al., 2018).





Aims

Building resilience for adaptation to climate change in milk sector and among dairy women cooperatives in West Africa

- To understand the Perception and Adaptation Strategies of dairy farmers towards Climate Variability and Change
- To assess the dynamic of pastoral resources across various climate regions in West Africa
- □ To evaluate the Variation of Nutritional and Microbiological Properties of milk in relation to climate adaptation strategies across dairy production systems
- To analyze the impact of climate adaptation systems on economic viability of dairy women cooperatives





Research activities and main findings











Methodology/Research activities

1/ Field work, surveys and focus groups discussion \rightarrow Perception and Adaptation Strategies of dairy farmers

2/ Milk sampling and Laboratory work \rightarrow Variation of Nutritional and Microbiological Properties of milk in relation to climate adaptation strategies across dairy production

3/ Surveys and discussion with women dairy cooperatives responsibles \rightarrow Economic Viability of Dairy Women's Cooperatives in Changing Climate in West Africa


4/Use of Meteo agencies and open GIS data \rightarrow Dynamic of pastoral resources across various climate regions in West Africa

5/ Results dissemination and training --> Community engagement. WISER 25/



Climatic Change

An Interdisciplinary, International Journal Devoted to the Description, Causes and Implications of Climatic Change



Paper under consideration in Climatic change journal











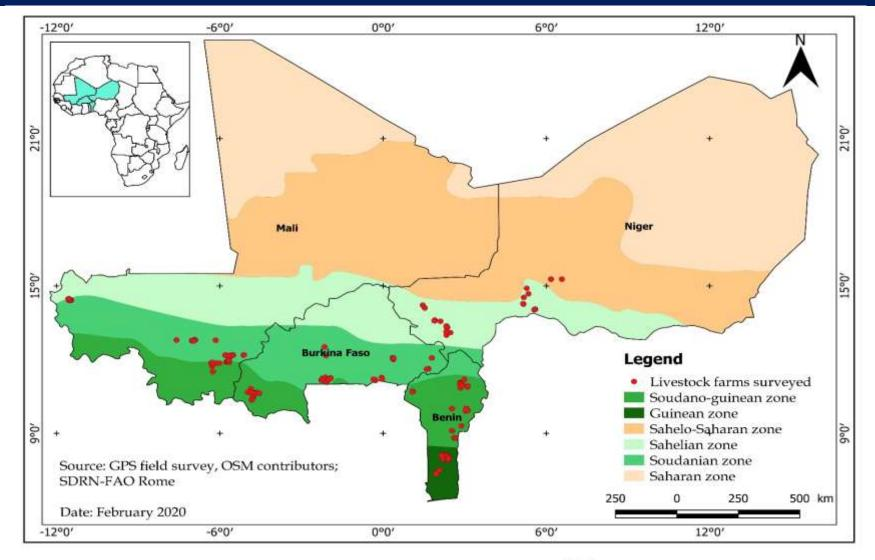


Figure 1: Study areas







Table 1: Distribution of respondents in the study area

Country	Climate zones	Number of District	Sample size
Benin	Guinean	1	60
	Sudano-Guinean	3	180
	Sudanian	2	120
Burkina Faso	Sudanian	1	60
	Sudano-Sahelian	2	120
Mali	Guinean	1	60
	Sudanian	1	60
	Sahelian	1	60
Niger	Sahelian	2	120
	Sahelo-Saharan	1	60

900 respondents were sampled with 60 dairy farmers per rural district

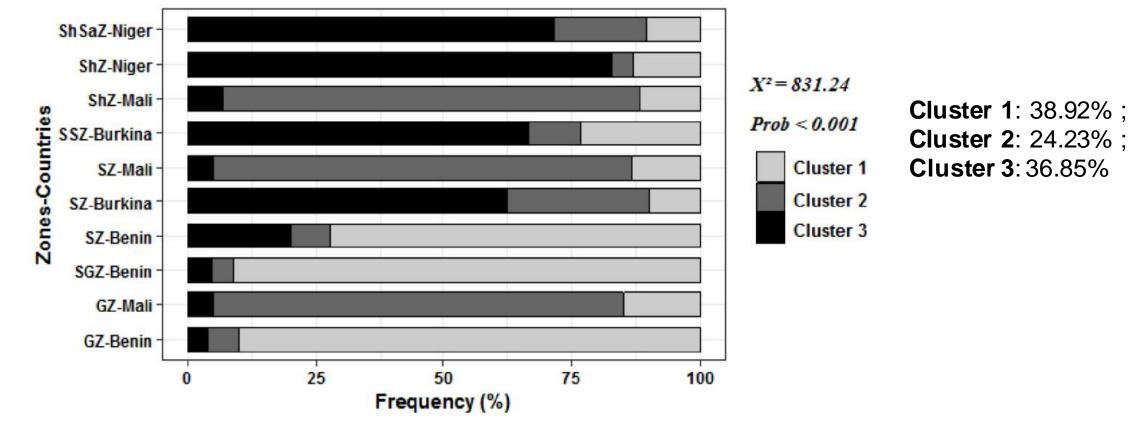




ukaid

2. Typology of adaptation strategies

<u>Climate-related constraints</u> : Livestock feeding in dry season, Improve the nutritional quality of poor fodder, Water access in dry season, Milking methods, Control milk quickly fermentation in warm environment



The African

United Nations Communic Commission for Africa ukaid

WISER

Figure 2. Relation between cluster of adaptation system, climatic zones and countries

Climate-related constraints	Adaptation system 1	Adaptation system 2	Adaptation system 3		
Livestock feeding in dry season	Crops residues and agroindustrial by-products	Transhumance to wetlands	Fodder production, silage technology		
	Transhumance to wetlands	Straw + Mineral lickstones	Herd size reduction		
	-	-	Herd diversification with sheep and goats		
Improve the nutritional quality of poor fodder	Supplements based on oil- cakes or multinutritional blocks	Adding salt to the dairy cows ration	Fodder treatment with urea		
Water access in dry season	Natural water supplies (streams, rivers, marshes, wetlands)	Sinking boreholes and wells in dry places	Collective pastoral wells		
	Rainwater harvesting system		Purchase water at the village public water pump		
Milking methods	Handmilking in calabashes based on wood of Pterocarpus lucens, Acacica nilotica et Balanites aegyptiaca	Handmilking in plastic containers	Handmilking in aluminium containers		
Milk conservation/ Control milk quickly fermentation	Flash pasteurization of milk with nectar extracted from some plants	-	Flash pasteurization of milk with sodium bicarbonate		

3. Relationships between dairy farming systems and adaptation strategies

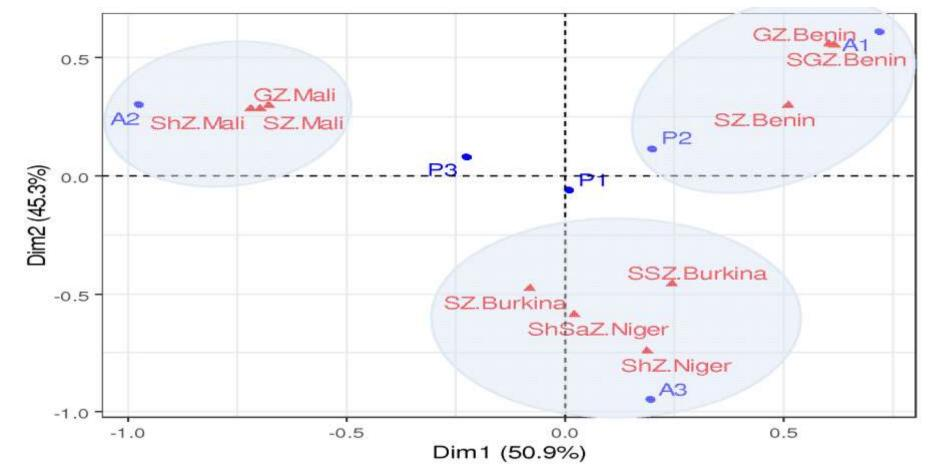


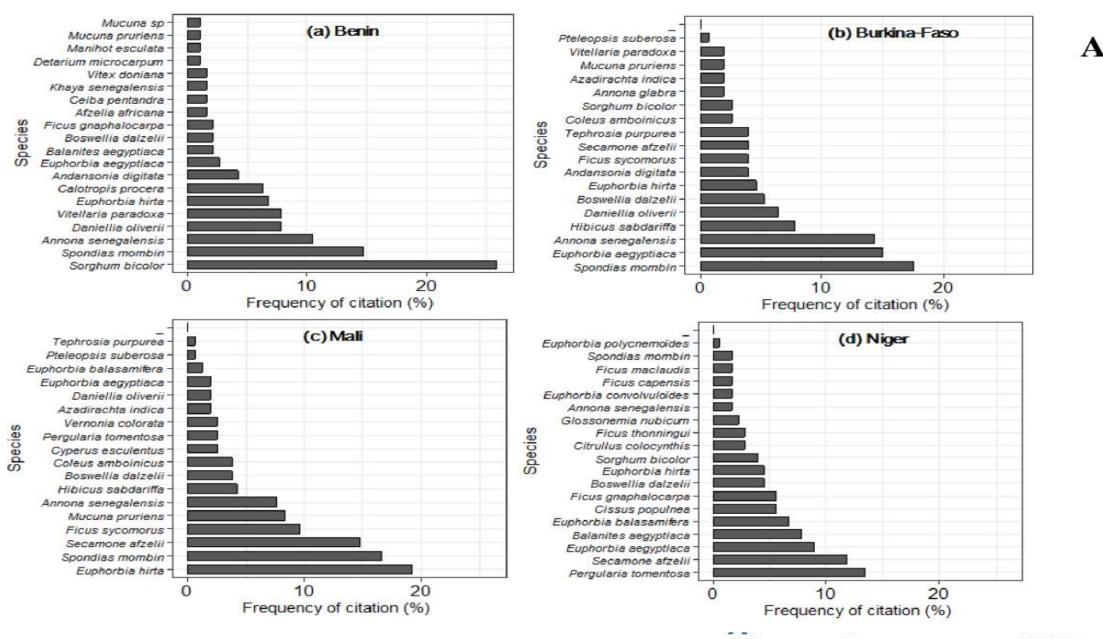
Figure 3. Correspondence factor analysis on the relationship between production and adaptation systems

The African

United Nations Economic Commission for Africa

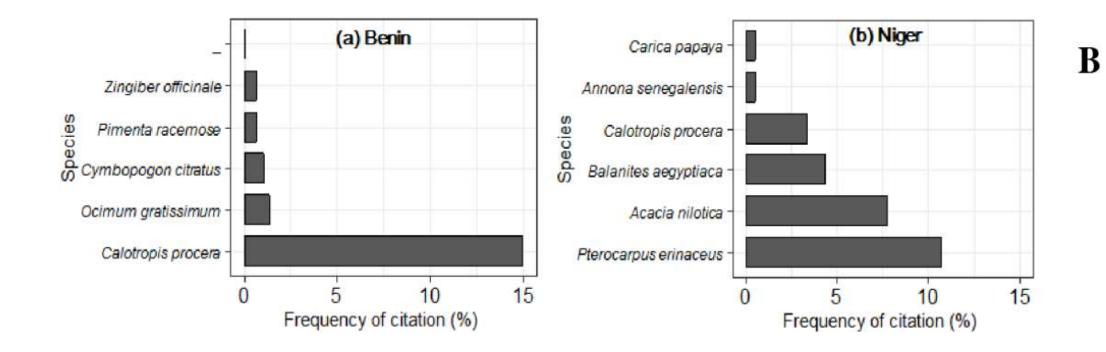
WISER

Galactogenics plants used to feed dairy cows/ Milk quantity





Plants used to control rapid fermentation of the milk









Variation of Nutritional and Microbiological Properties of milk in relation to climate adaptation strategies across dairy production systems



INTERNATIONAL DAIRY DURNAL

Incorporating NETHERLANDS MILK AND DAIRY JOURNAL Paper has published in International Dairy Journal,

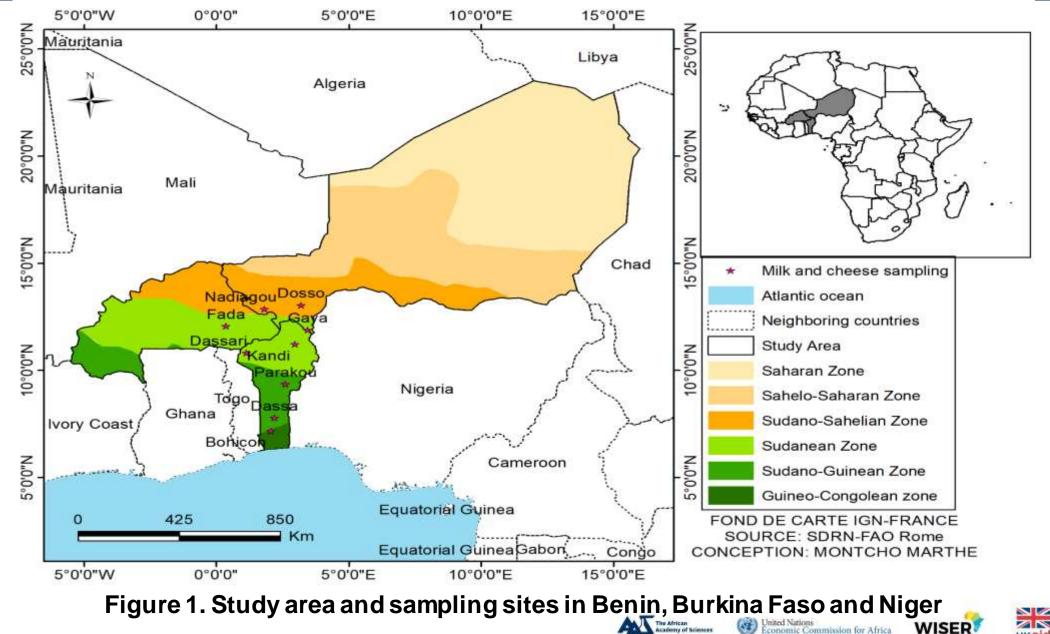




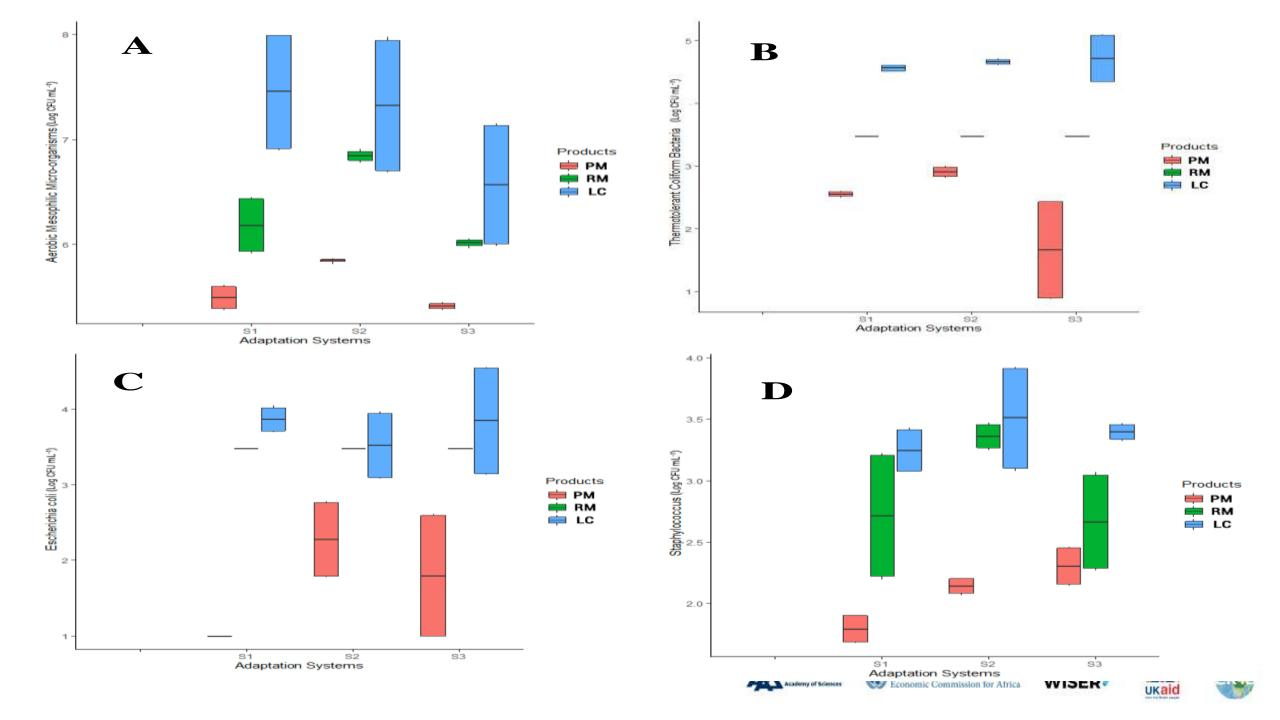


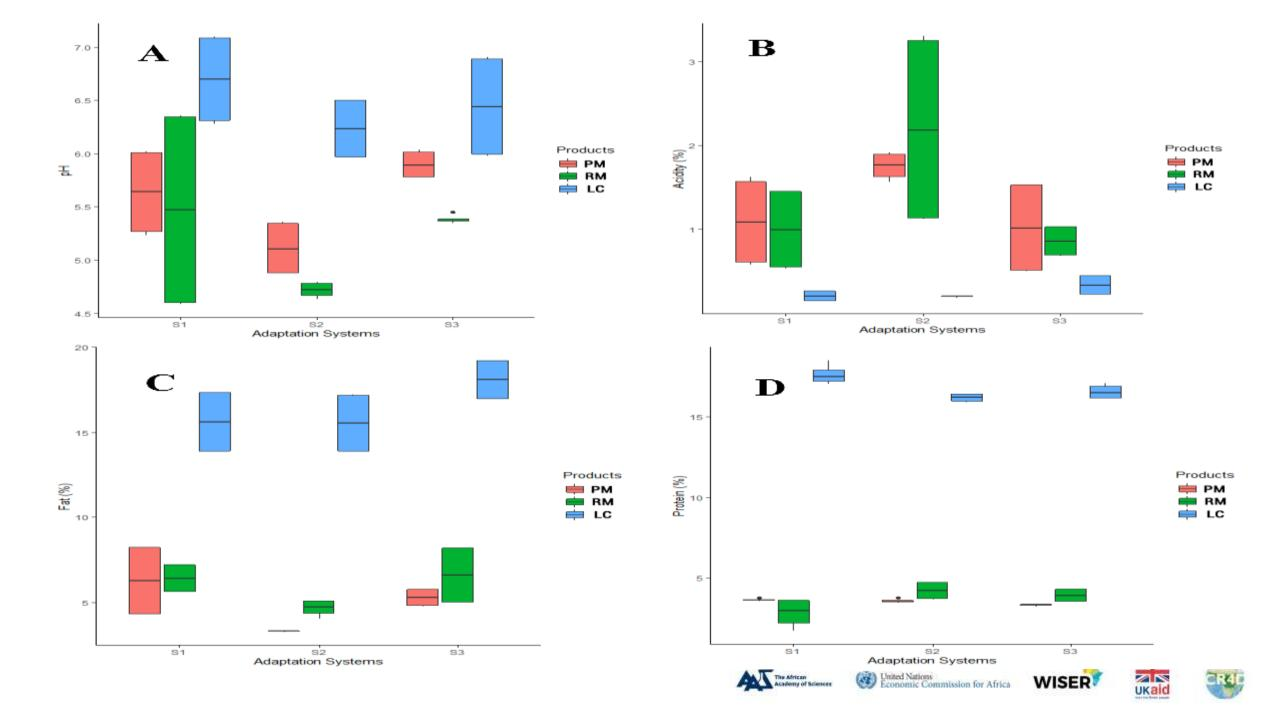


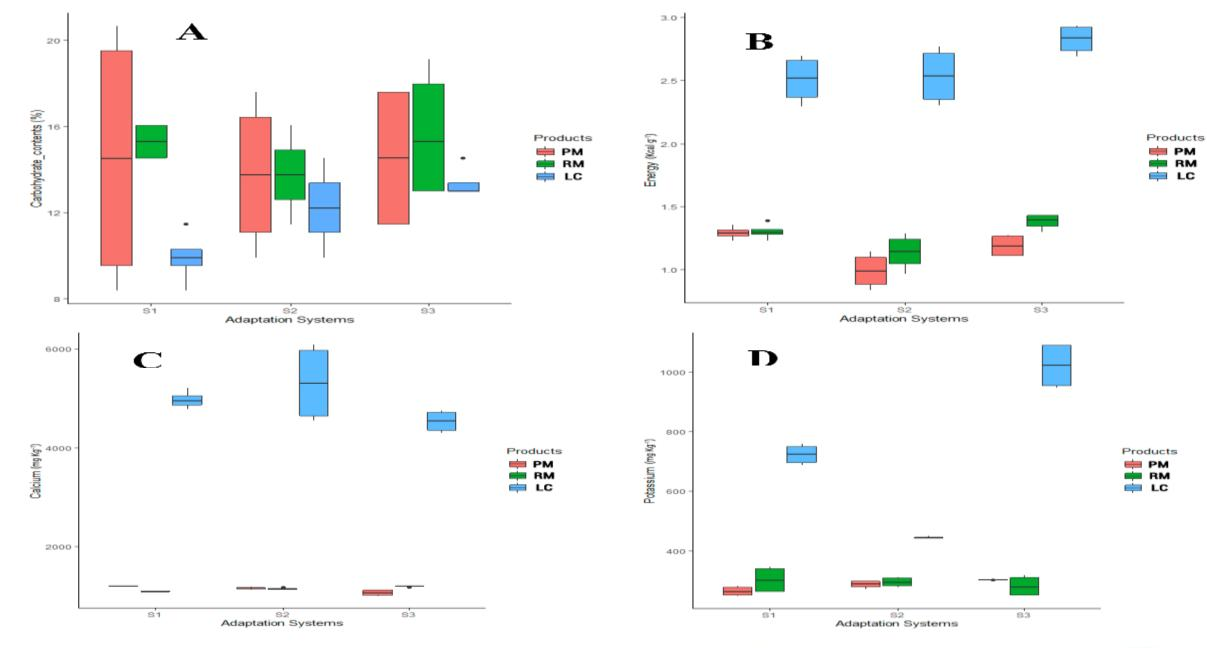
Variation of Nutritional and Microbiological Properties of milk



















Economic Viability of Dairy Women's Cooperatives in Changing Climate in West Africa

Paper published in the Acts of "Women and Development in Sub-Saharan Africa" Scientific symposium, July 2021 , Abidjan, Ivory coast













Economic Viability of Dairy Women's Cooperatives

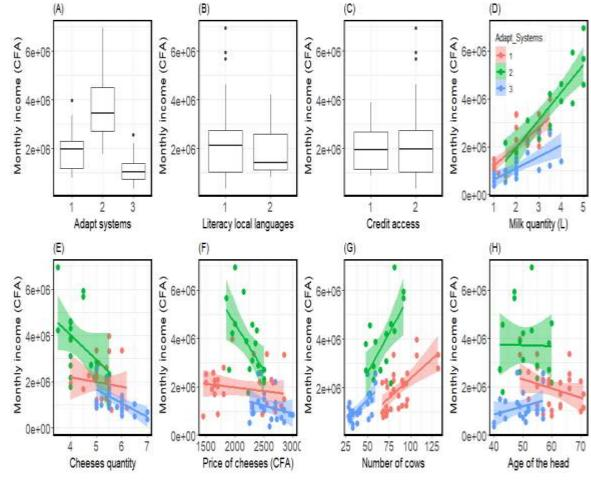
Table . Correlations between economic parameters and cooperatives operating characteristics variables.

	MI	Milk	С	PM	PC	HS	NC	YE	NP	AH
MI		0.76	-0.69	-0.57	-0.42	0.53	0.5	0.16	0.25	-0.02
Milk	< 0.001		-0.48	-0.54	-0.51	0.05	-0.01	-0.15	0.02	-0.21
С	< 0.001	< 0.001		0.58	0.5	-0.31	-0.31	-0.02	-0.14	-0.11
PM	< 0.001	< 0.001	< 0.001		0.89	-0.49	-0.49	-0.38	-0.21	-0.23
PC	0.0003	< 0.001	< 0.001	< 0.001		-0.36	-0.36	-0.28	-0.17	-0.14
HS	< 0.001	0.6783	0.0099	< 0.001	0.0024		0.94	0.67	0.42	0.34
NC	< 0.001	0.9249	0.01	< 0.001	0.0025	< 0.001		0.69	0.45	0.39
YE	0.183	0.2288	0.8383	0.0013	0.0197	< 0.001	< 0.001		0.61	0.51
NP	0.0336	0.8478	0.2615	0.0763	0.1502	0.0002	0.0001	< 0.001		0.27
AH	0.8563	0.0776	0.368	0.0506	0.2509	0.004	0.0008	< 0.001	0.0233	

Monthly Incomes (MI, in CFA), M= (Milk in Liter), C= (Cheese, in Kg), PM= (Price Milk, in CFA), PC= (Price Cheese in CFA), HS= Herd size, NC=Number cows, YE= Years existence, NP=Number persons, AH=Age of head

Predictors	Estimate	SE	t value	Pr(> t)	
Intercept	14.404	0.053	271.8	<0.0001***	
Adapt Systems 2	0.139	0.064	2.167	0.035055*	
Adapt Systems 3	0.200	0.069	2.898	0.005567**	
Credit access 2	0.057	0.038	1.511	0.1372	
Literacy local languages 2	0.070	0.035	2.025	0.048231*	(AT
Adapt Systems 1 x Milk	0.589	0.027	21.912	<0.0001***	Monthly income (CFA)
Adapt Systems 2 x Milk	0.333	0.025	13.102	<0.0001***	moor
Adapt Systems 3 x Milk	0.461	0.029	15.9	<0.0001***	hly ir
Adapt Systems 1 x Cheeses	-0.181	0.031	-5.853	<0.0001***	Mont
Adapt Systems 2 x Cheeses	-0.123	0.034	-3.682	0.0006***	
Adapt Systems 3 x Cheeses	-0.141	0.031	-4.509	<0.0001***	
Adapt Systems 1 x Price of Cheese	0.185	0.017	10.702	<0.0001***	
Adapt Systems 2 x Price of Cheese	0.121	0.060	2.01	0.0498*	٦ ا
Adapt Systems 3 x Price of Cheese	0.077	0.038	2.006	0.0502	CF
Adapt Systems 1 x Number of cows	0.307	0.025	12.37	<0.0001***	come
Adapt Systems 2 x Number of cows	0.302	0.041	7.354	<0.0001***	Monthly income (CFA)
Adapt Systems 3 x Number of cows	0.567	0.049	11.521	<0.0001***	lonth
Adapt Systems 1 x Age of head	0.029	0.023	1.239	0.2213	2
Adapt Systems 2 x Age of head	0.002	0.029	0.081	0.9356	
Adapt Systems 3 x Age of head	0.071	0.028	2.503	0.0156*	_

Table : Summary of the best fitted model to test how relationship between monthly income and socio-economical variables varied with adaptation systems.











OUTPUTS

- 5 presentations at symposiums, 2 of them physically and 3 by zoom meetings
- 2 papers published in Peer Review Journals and 2 papers under review

Feedback and Research results dissemination

Workshop/ validation and consensus on the recommendations and new practices for more resilience among dairy farming systems











Community engagement

□ Training sessions on "Strengthening the resilience of women's dairy cooperatives and dairy farmers to climate change"

 ✓ Training session on dairy farm and cattle feeding technologies under high climate variability
✓ Training session on new practices and technologies of milk processing and conservation under warming temperature/ Avoid rapid fermentation of milk





✓ Training session on how to organize dairy cooperative to ensure economic viability in a changing climate/ best models of economic viability for women dairy cooperatives







Main Challenges

Difficult to collect data in some Sahelian regions of Burkina Faso considered as a red zone, not recommended due to terrorist attacks

The delay in the implementation of some research activities due to Covid19









Acknowlegement



Weather and Climate Information Services for Africa





















Thank you for your attention









ukaid

