

On Sustainable Development Goal 7

The "SDG7 Initiative for Africa": Accelerating clean energy investments for access and climate ambition in Africa





Summary

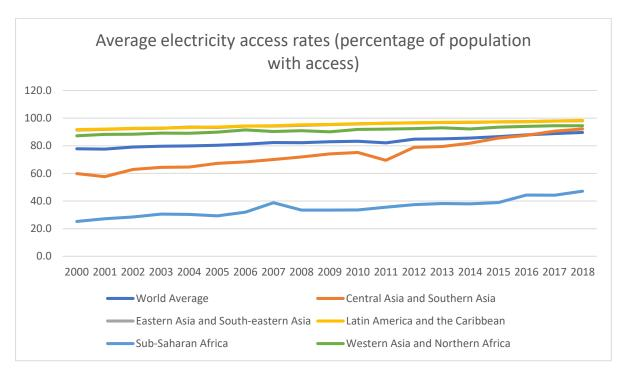
Climate change is causing unprecedented variations in the frequency and magnitude of extreme weather events: floods, droughts and heatwaves. How African countries prepare for and manage these extreme events will be fundamental to the performance of their economies and realization of their development aspirations as embodied in various national development plans, the United Nations 2030 Agenda for Sustainable Development and the African Union's Agenda 2063. Another key factor that will determine the attainment of Africa's development objectives is how the continent responds to its increasing need for access to adequate, secure and reliable energy services to industrialize, trade, provide better health and education services, reduce poverty and increase inclusion, boost economic growth and cater for population growth, a growing middle class, increasing urbanization and climate change.

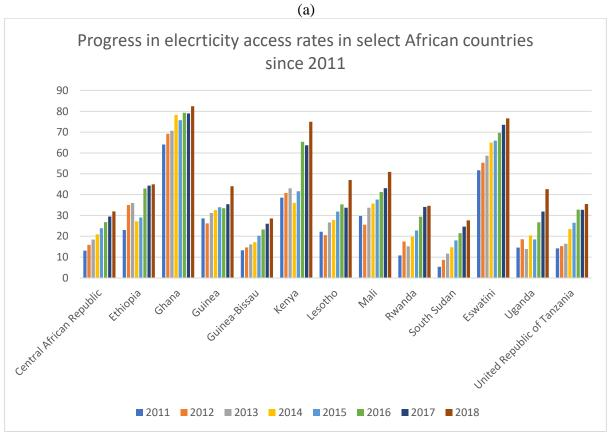
To address these challenges and spur inclusive and resilient economies in Africa requires new and innovative approaches to leverage limited public resources against a background of competing demands for resources to mobilize the needed investments, particularly from the private sector. The Economic Commission for Africa (ECA) conceived the "SDG7 Initiative for Africa" to achieve this. The initiative is a mechanism built on three pillars - sustainability, governance and finance – to bring together countries, financiers and developers of clean-energy projects to align interests and combine scale and speed to fast-track financing from the private sector for deployment of clean energy in Africa. The initiative provides the mechanism through which the private sector can play a key role in supporting countries to close their energy-access deficits, meet increasing energy demands and contribute to climate action and ambition through enhanced nationally determined contributions to climate action (NDCs) in terms of the Paris Agreement. The initiative aims to crowd in financing from the private sector for over 10,000 megawatts (MW) of renewable electricity capacity in Africa by 2025.

Africa's energy paradox

Africa's energy situation is a paradox of abundant energy resources (including hydro, solar, wind and geothermal energy) and a very high deficit in access to modern energy, with about 590 million people still lacking access to electricity. This makes Africa the least electrified region in the world (figure 1a) although significant progress is being made in some countries such as Ethiopia, Ghana and Kenya in recent years (figure 1b).

Figure 1 **Energy access in Africa**





Compiled from Tracking SDG7 2019 (IEA, IRENA, UNSD, World Bank, WHO) (b)

For those who have access to electricity, the quality and reliability are generally poor and the average per capita consumption of about 200 kilowatt-hours (kWh) per year is unacceptably low compared to other regions of the world (figure 2). This ranges from per capita consumption of less than 100 kWh a year in countries such as Benin, Ethiopia and South Sudan and over 1,500 kWh a year in only a few countries such as Botswana, Egypt, Libya, Mauritius, Namibia and South Africa². Access to reliable, secure and affordable energy services has huge development implications in key areas, such as education, health, agriculture and industry, needed for Africa's long-term development. For example, access to electricity enhances the opportunity for children to study, particularly in the evenings. This in turn increases the level of educational attainment and ensures the building of human capital at national levels in the long run. Ensuring access to energy for the provision of health services contributes towards a healthy and productive population. In agriculture, access to electricity can significantly enhance productivity, create productive uses of energy that empower women in particular, extend the value chain and enhance global competitiveness, inter alia.

Average per capita consumption (kWh/year) 4500 4000 3500 3000 2500 2000 1500 1000 500 0 China Argentina Thailand European Vietnam India Africa Union

Figure 2 Electricity consumption in Africa compared to select regions and countries

From World Bank Development Indicators

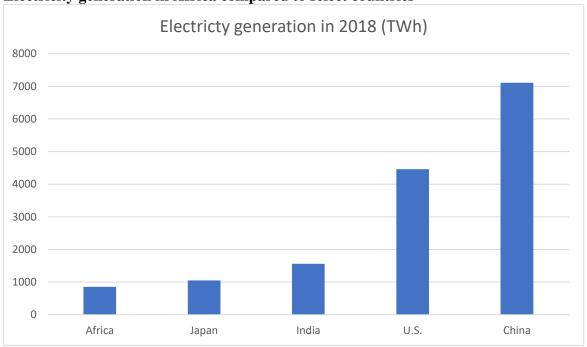
Tapping Africa's resources of renewable energy to power industrialization on the continent has so much potential for growth, employment and trade, especially in view of the Africa Continental Free Trade Area. However, the present situation is that unreliable, low-quality and expensive power supplies are hampering the competitiveness of the continent's

¹ This compares unfavourably to 1,600 kWh in the European Union, 1,075 kWh in India, 2,500 kWh in Thailand, 1,420 kWh in Vietnam, 3,070 kWh in Argentina and 4,066 kWh in China, for example.

² See, for example, World Development Indicators data, available fromhttps://datacatalog.worldbank.org/dataset/world-development-indicators.

tradable goods industries. Although the potential for all forms of renewable energy resources³ is very high, the current total installed capacity for electricity is only about 230 GW, which is far less that India's capacity of 338 GW or Japan's 297 GW.⁴ South Africa's installed capacity of 54.2 GW⁵ is approximately equal to the installed capacity in the rest of Africa, excluding North African countries. This compares to the new solar PV capacity that China added in 2017 alone.⁶ This is just under the installed capacity of Indonesia, 3% of China's capacity and 6% of that of India. In terms of generation, the BP *Annual Statistical Review 2019* shows that Africa generated only 854 terawatt-hours (TWh) of electricity from all sources. This compares to Japan's generation of 1,052 TWh, India's of 1,561 TWh, the United States of America with 4,461 TWh and China which generated 7,111 TWh in the year (figure 3).





From BP Annual Statistical Review 2019

³ Some estimates indicate power capacity potentials of 10 TW of solar, 350 GW of hydropower, 110 GW of wind and over 15 GW of geothermal (https://www.afdb.org/fileadmin/uploads/afdb/Documents/Generic-Documents/Brochure New Deal 2 red.pdf)

⁴ See, for example, https://www.eia.gov/beta/international/data/browser

⁵ Department of Mineral Resources and Energy, Republic of South Africa, 2019. Integrated Resource Plan 2019.

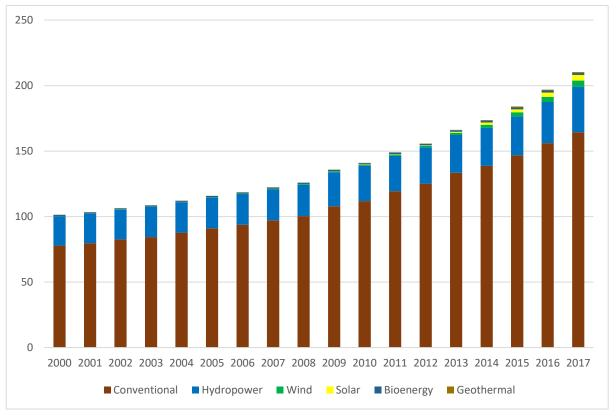
⁶ See, for example, https://www.researchandmarkets.com/reports/4855772/solar-photovoltaic-pv-market-update-2019

A compelling case for clean energy investments in Africa

There is a compelling case for private-sector investments in clean energy in Africa, which would help achieve the climate ambition of countries while attaining secure, reliable and clean and affordable energy goals with reduced stress on public resources:

- Energy demand in Africa is increasing and will increase even more dramatically owing to various factors such as population growth, a growing middle class, industrialization, trade, urbanization and climate change.
- There is an urgent need to close the energy deficit on the continent rapidly. There is realistic potential to increase the installed capacity (presently 230 GW- see figure 4) by adding between 110 GW and 200 GW of renewable power by 2030 (figure 5), representing an investment opportunity of close to \$400 billion.
- Africa has an abundance of various forms of renewable energy resources, particularly solar, hydro, wind and bioenergy. These are competitive on costs compared to non-renewable sources because the technology costs for producing clean energy worldwide continue to decline and recent independent power producer tenders on the continent have resulted in some of the cheapest tariffs in the world e.g. \$0.06 per kWh for the 72 MW World Bank/IFC Scaling Solar programme project in Zambia.
- Notwithstanding the dramatic increase in the deployment of non-hydro renewable power in Africa over the last five years (figure 6), the share of renewables in the power mix of many African countries remains well below the potential (figure 7).
- Africa is thus the key global opportunity for transformative deployment of clean energy. If the enabling policy and regulatory environments are supportive, the investment case for the private sector is compelling. This is particularly important at a time when public resources are becoming increasingly constrained with competing demands from other sectors such as health and education. The investment case is further strengthened by low interest rates globally, availability of capital, a history of good returns on investment from projects in Africa, and the high potential for energy trading through the existing power pools and interconnections under development.

Figure 4 Cumulative installed electricity capacity in Africa by source (MW)



Compiled from various sources, including the databases of GlobalData, Enerdata and the International Renewable Energy Agency (IRENA).

Figure 5
Close to 200 GW of renewable power capacity announced, proposed or under construction as of 2019

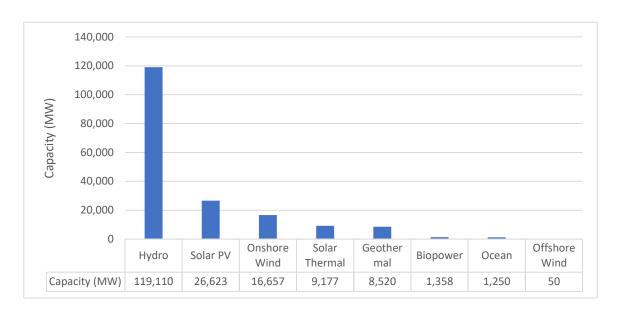
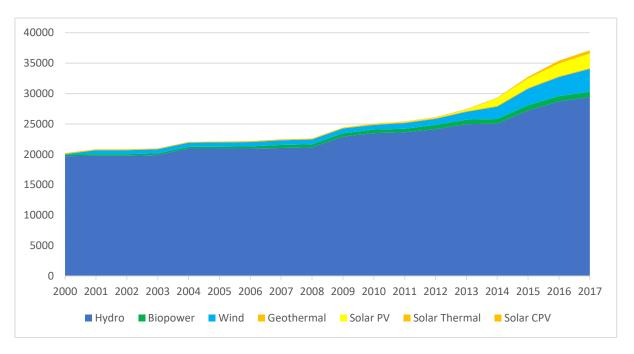
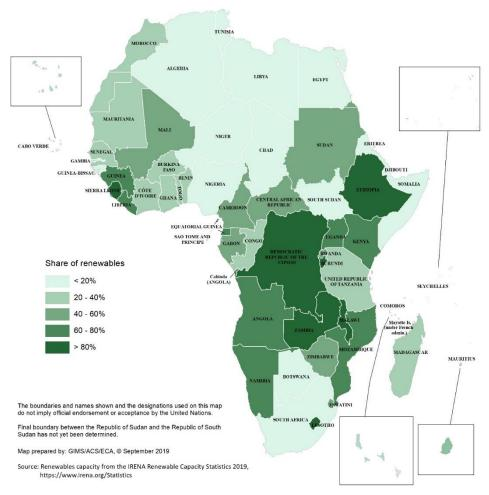


Figure 6 Cumulative renewable power installed capacity in Africa (MW)



Compiled from various sources, including GlobalData and the IRENA Renewable Capacity Statistics 2019.

Figure 7
Share of renewable power capacity in Africa's energy mix



Responding to the global climate crisis and implications for Africa's development

The Paris Agreement on climate change is based on a voluntary approach that requires all Parties to the United Nations Framework Convention on Climate Change (UNFCCC) to develop, communicate, implement, monitor and report voluntary but ambitious nationally determined contributions to climate action (NDCs) based on their national contexts, development priorities, capabilities and circumstances. These NDCs provide the unique ratchet-up mechanism by which to assess the level of the collective ambition of Parties towards attaining the objective of the Paris Agreement, in other words to strengthen the global response to the threat of climate change in the context of sustainable development and efforts to eradicate poverty. The global ambition includes holding the increase in global average temperature to well below 2°C above pre-industrial levels and pursuing efforts to limit the temperature increase to 1.5°C above pre-industrial levels. It also includes increasing the ability to adapt to the adverse impacts of climate change and to foster climate resilience and low development of greenhouse-gas emissions in a manner that does not threaten food production. In addition, finance flows should be consistent with a pathway towards low emissions of greenhouse gases and climate-resilient development. Article 2 of the Agreement further states that it "will be implemented to reflect equity and the principle of common but differentiated responsibilities and respective capabilities, in the light of different national circumstances".

8

⁷ https://unfccc.int/sites/default/files/english paris agreement.pdf

However, the global response to climate change is still very weak and the NDCs for many countries are not ambitious enough for concerted global action to be strong enough to avert the looming climate emergency. According to the Climate Action Tracker, all NDCs to date put the world on track for a global warming of more than 3 degrees Celsius (3°C) above pre-industrial levels⁸. In fact, the *Global Climate 2015-2019* report by the World Meteorological Organization (WMO) shows that climate change is accelerating, with the concentration of greenhouse gases in the atmosphere increasing to record levels and locking in warming that will last for generations⁹. The WMO report indicates that we are already at global warming of 1.1 degrees, which is much higher for Africa, and that the five years 2015-2019 were the warmest such period on record.

Global warming has serious implications for Africa's development. The continent is already being severely impacted by the adverse impacts of climate change and this will continue into the long run unless there is concerted global stepped-up commitment and action to tackle climate change. African countries have indeed shown strong commitment to tackle climate change. All countries, except Angola, Eritrea, Libya and South Sudan, have ratified the Paris Agreement with ambitious NDCs which the countries themselves have estimated would require close to \$3 trillion of conditional and unconditional finance for implementation, a sum close to one year of Africa's gross domestic product (GDP) in current terms¹⁰. Most African countries prepared their intended nationally determined contributions to climate actions (INDCs) in a hurry ahead of the twenty-first session of the Conference of the Parties to the United Nations Framework Convention on Climate Change (COP21) in 2015. An INDC became an NDC upon ratification of the Paris Agreement if no new INDC had been submitted. Consequently, many of the INDCs (NDCs) have various shortcomings, including lack of sectoral coherence or alignment with national development plans, and insufficient inputs from subnational levels of stakeholders.

All Parties to the Paris Agreement were asked to submit new or revised NDCs in 2020 ahead of the first global stocktake scheduled for 2023, with the condition that countries can only revise their ambition to the current level in the NDCs or, preferably, higher. Whichever way countries choose, the 2020 window for revised or new NDCs provides a unique opportunity for African countries to:

- address the various shortcomings of their current NDCs, including in ambition, alignment with national development plans and sectoral coherence
- revisit the means of implementation
- tap new opportunities, including clean energy and the blue economy
- demonstrate leadership to tackle climate change to ensure the continent's development objectives as embodied in the African Union's Agenda 2063 and the United Nations 2030 Agenda for Sustainable Development are not derailed by the adverse impacts of global warming.

These NDCs can only be implemented with sufficient finance, technology and capacity development and it is important to note that it would be highly that African countries will achieve the goals and targets outlined in their NDCs without substantial support.

9 https://public.wmo.int/en/media/press-release/global-climate-2015-2019-climate-change-accelerates

⁸ https://climateactiontracker.org/global/temperatures/

During the United Nations Secretary-General's Climate Action Summit in September 2019, Chile (as President of the 25th Conference of the Parties to the United Nations Framework Convention on Climate Change) launched the Climate Ambition Alliance that brings together those countries who want to enhance their climate ambition in the 2020 round of NDCs revisions or commit to achieving net zero emissions by 2050. So far, 19 African countries have signaled they will enhance the ambition of their NDCs in 2020 (as shown in table 1), while eight African countries (out of 65 globally) have opted to attain net zero emissions by 2050. Six countries have already confirmed that they will update their NDCs in 2020.

Table 1. **African countries signing up to the Climate Ambition Alliance**

Signalled to Enhance NDC Ambition in 2020	Intend to Update NDC in 2020	Committed to Net Zero Emissions by 2050
Benin	Algeria	Benin
Burkina Faso	Democratic Republic of the Congo	Cabo Verde
Cabo Verde	Guinea-Bissau	Comoros
Chad	Kenya	Ethiopia
Comoros	Lesotho	Mauritius
Côte d'Ivoire	Zimbabwe	Namibia
Ethiopia		Seychelles
Ghana		South Sudan
Guinea		
Liberia		
Mali		
Mauritius		
Morocco		
Namibia		
Nigeria		
Seychelles		
South Africa		
South Sudan		
United Republic of Tanzania		

-

¹¹ https://sdg.iisd.org/news/chile-launches-climate-ambition-alliance/

Clean energy actions in African nationally determined contributions to climate action

Climate change offers significant opportunities for public and private investments in technologies and processes for clean development in Africa, including renewable energy. These could boost trade, industrialization, agricultural production and food security, enhance climate resilience and create clean jobs for the continent's increasing youthful population.

The NDCs of all African countries refer to actions involving clean energy in one form or another. They cover all end-use sectors and technologies, as shown in table 2. Power supply dominates in terms of sectors, while hydropower, solar and wind are predominant in terms of technology. However, in terms of specific clean-energy targets and ambition only 22 countries have set targets for clean energy in their NDCs (table 3), while the renewable power capacity additions to 2030 in those countries with stated renewable power actions is close to 22 GW, as shown in table 4.

However, as shown in table 5, the volume of renewable power projects under construction, announced or proposed is far higher than the capacity targets in the NDCs of most African countries. The 2020 revision window of NDCs is, therefore, a unique opportunity for African countries to revise their climate actions to include more clean energy for both mitigation and adaptation responses to climate change.

Investment in interconnections and strong grids for transmission and distribution to link Africa's power pools and create a power market to attract investments is critical if African countries are to harness the full benefits of their abundant and distributed renewable energy resources for access and security of supply. The case for interconnecting the power pools of Africa to create such a market and enable a strong climate-resilient power system is enhanced by the fact that some countries, including Angola, Burundi, the Democratic Republic of the Congo, Libya, Rwanda and the United Republic of Tanzania, belong to two or more power pools, thus providing the potential readily to connect all the power pools. Yet, hardly any of the NDCs of African countries include actions on in this important area. Thus, the 2020 window for revision of NDCs provides the opportunity for African countries to consider regional approaches to climate action in their NDCs.

Table 2. **Overview of clean energy actions in the NDCs of African countries**

	NDCs clean energy actions by sector							NDO	Cs clean en	ergy actions by t	technology			
Country	Agriculture	Industry	Transport	Building	Energy production	Cooking	Waste	1	Hydro	Solar	Wind	Geothermal	Bioenergy / biomass	Natural gas
Burundi														
Djibouti														
Eritrea														
Ethiopia														
Kenya														
Rwanda														
South Sudan														
Sudan														
Uganda														
United Republic of Tanzania														
Angola														
Botswana														
Lesotho														
Malawi														
Mozambique														
Namibia														
South Africa														
Eswatini														
Zambia														
Zimbabwe														
Madagascar														
Benin														
Côte d'Ivoire														
Ghana														

Mauritania							
Sierra Leone							
Togo							
Niger							
Mali							
Burkina Faso							
Guinea							
Nigeria							
Liberia							
Gambia							
Senegal							
Angola							
Cameroon							
Gabon							
Equatorial Guinea							
Central African Republic							
Chad							
Democratic Republic of the Congo							
Congo							
Morocco							
Tunisia							
Algeria							
Libya							
Egypt							
Cabo Verde							
Guinea-Bissau							
Seychelles							

1	Mauritius								
[Sao Tome and Principe								
	Comoros								

Table 3
Clean energy actions in the nationally determined contributions of African countries

Country	Energy targets in NDC	Energy actions in NDC	Country	Energy targets in NDC	Energy actions in NDC
Algeria	27% share of electricity by 2030 to be from renewable energy	N/A	Equatorial Guinea	N/A	7 MW hydropower
Angola	N/A	- 780 MW hydropower - 100 MW wind	Eritrea	N/A	- 40 MW solar/diesel mini grids - 60 MW solar PV - 100 MW wind - 50 MW geothermal - 50 MW offshore wind
Benin	N/A	- 500 MW biopower - 335 MW hydropower - 95 MW solar photovoltaic (PV)	Eswatini	Double renewable energy share of electricity by 2030	N/A
Botswana	N/A	N/A	Ethiopia	N/A	N/A
Burkina Faso	N/A	20 MW of solar PV every 10 years	Gabon	80% electricity from hydropower by 2025	N/A
Burundi	N/A	N/A	Gambia	N/A	N/A
Cabo Verde	30% share of electricity by 2025 from renewable energy unconditional; 100% conditional	N/A	Ghana	Scale up renewable energy power by 5% by 2030	- Up to 300 MW of small- medium hydro - Up to 150 MW of grid- connected wind - 55 mini grids of 10 MW
Cameroon	25% share of electricity by 2035 from renewable energy, excluding large hydro	284 MW non-hydro renewable energy	Guinea	30% renewable energy share	- 1523 MW hydropower - 44 MW wind
Central African Republic	N/A	312 MW hydropower	Guinea-Bissau	80% renewable energy share of electricity by 2030	N/A
Chad	N/A	- 50 GWh/year from wind - 200 GWh/year from solar PV	Kenya	N/A	N/A
Comoros	43% renewable energy share of electricity by 2030	- 14 MW geothermal - 14 MW solar	Lesotho	N/A	- 50 MW hydropower - 40 MW solar PV - 35 MW wind
Côte d'Ivoire	42% renewable energy share (26% hydro and 16% other renewable energy)	N/A	Liberia	30% renewable energy electricity share by 2030	30 MW biopower
Democratic Republic of the Congo	N/A	N/A	Libya	N/A	N/A
Djibouti	N/A	- 10 MW biopower - 30 MW wind - 250 MW solar PV - 5 MW tidal	Madagascar	79% renewable energy share of electricity by 2030	N/A
Egypt	N/A	N/A	Malawi	N/A	800 MW hydropower by 2025

Country	Energy targets in NDC	Energy actions in NDC	Country	Energy targets in NDC	Energy actions in NDC
Mali	10% renewable energy share of electricity by 2020	100 MW	Seychelles	15-20% renewable energy share by 2030	105 MW of solar PV
Mauritania	N/A	N/A	Sierra Leone	N/A	N/A
Mauritius	N/A	N/A	Somalia	N/A	- 15 MW solar PV - 500 MW hydropower
Morocco	52% renewable energy by 2030 (20% solar, 20% wind, 12% hydro)	Additional renewable energy capacity of 5,825 MW by 2030 - 1 GW solar PV (unconditional) - 2 GW wind (conditional) - 775 MW hydropower (unconditional) - 2 GW solar thermal and PV (conditional) - 100 MW hydro (conditional)	South Africa	N/A	N/A
Mozambique	N/A	N/A	South Sudan	N/A	N/A
Namibia	70% of renewable energy power share by 2030	N/A	Sudan	20% renewable energy share by 2030	- 1 GW of solar PV - 1 GW of wind - 100WM of concentrated solar power (CSP) - 50 MW of small hydro - 80 MW of waste to energy (WTE)
Niger	30% renewable energy electricity share by 2030	250 MW	United Republic of Tanzania	N/A	N/A
Nigeria	N/A	13 GW	Togo	4% renewable energy share of electricity by 2030	N/A
Congo	- Target for 4,000 GWh consumption by 2025, with 85% from hydro - Solar mini grids for rural electrification	N/A	Tunisia	30% of renewable energy share of electricity by 2030	3,185 MW of renewable energy installed capacity by 2030, up from 358 MW in 2017 - 1, 755 MW wind - 1,610 MW solar PV - 450 MW solar thermal
Rwanda	N/A	100 solar mini grids of 9.4 MW	Uganda	N/A	3,200 MW of renewable capacity by 2030, up from 729 in 2013
Sao Tome and Principe	47% renewable energy share of electricity by 2030	- 12 MW solar PV - 13 MW hydropower	Zambia	N/A	N/A
Senegal	N/A	- 360 MW solar PV (200 MW conditional) - 350 MW wind (200 MW conditional) - 144 MW hydropower - 50 MW biopower (conditional) - 50 MW solar thermal (conditional) - 400 MW combined cycle gas fuel switch (conditional)	Zimbabwe	N/A	Stepwise increase in capacity of Kariba from 666 MW to 750 MW and then 1,050 MW

Table 4 Clean energy capacities in the nationally determined contributions of African countries

Country	Hydropower (MW)	Wind (MW)	Solar PV (MW)	Solar thermal (MW)	Geothermal (MW)	Biopower (MW)	Mini grids (MW)
Angola	780	100					
Benin	335		95			500	
Burkina Faso			20				
Central African Republic	312						
Comoros			14		14		
Djibouti	10	30	250			10	
Equatorial Guinea	7						
Eritrea		100	60		50		40
Ghana	300	150					10
Guinea	1 523	44					
Lesotho	50	33	40				
Liberia						30	
Malawi	800						
Morocco	775	2 000	1 000	2 000			
Rwanda							9
Sao Tome and Principe	13		12				
Senegal	144	350	360			50	
Seychelles			105				
Somalia	500		15				
Sudan	50	1 000	1 000	100			
Tunisia		1 755	1 610	450			
Uganda	2 471						
Zimbabwe	384						
TOTAL	8 454	5 562	4 581	2 550	64	590	59

Table 5
Renewable power projects announced, proposed or under construction in Africa

					Solar	Wind	
Country	Biopower	Geothermal	Hydro	Solar PV	Thermal	(Onshore)	Grand Total
Algeria				11	370		381
Angola	235		8 280				8 515
Benin				51			51
Botswana	1			200	100		301
Burkina Faso	1		235	324			561
Burundi			385	8			393
Cameroon			2 735	285			3 020
Cabo Verde				350			350
Chad				100			100
Democratic Republic of							
the Congo			38 774	2			38 776
Djibouti		50		300			350
Egypt			2 438	5 043	430	3 143	11 053
Equatorial Guinea			200				200
Eswatini	82		120	111			313
Ethiopia	170	2 100	30 704	1 228		700	34 902
Gambia	14			10			24
Ghana	82		1 121	2 281		425	3 909
Guinea			790	88			878
Guinea-Bissau			20	31			51
Côte d'Ivoire	52		456	85			593
Kenya	149	5 193	1 605	2 029		461	9 437
Lesotho			1 200	51			1 251
Liberia			40	70			110
Libya				104		240	344
Madagascar			499	40			539
Malawi			953	100			1 053
Mali			1 085	231			1 315
Mauritania				81			81
Mauritius				24			24
Mayotte				5			5
Morocco	2		670	1 381	2 052	1 930	6 035
Mozambique			5 319	242			5 561
Namibia	100		612	830	150	150	1 842
Niger				40			40
Nigeria	42		4 456	5 966			10 464
Congo			18				18
Reunion	41			30			71
Rwanda	12		302	15			328
Senegal			128	192		159	478
Seychelles				5			5
Sierra Leone			193	16			209

S	South Africa*	153		2 500	6 000	14 400	300	23 353
S	Sudan			1 100	40			1 140
Т	Cogo				35			35
Т	Cunisia			3	320	4 555	500	5 378
Ţ	Jganda	82	450	3 942	591			5 065
	United Republic of Canzania		727	4 977	166		600	6 470
Z	Zambia	77	22	6 466	1 258			7 824
Z	Zimbabwe	238		1 778	1 496			3 512
	Grand Total	1 534	8 542	124 104	31 865	22 057	8 607	196 708

^{*} South Africa's numbers are from the new capacity additions announced in the 2019 Integrated Resource Plan

Compiled from GlobalData database of power plants.

Key challenges must be addressed urgently to unleash Africa's clean energy potential

To unlock Africa's clean energy potential for sustainable development on the continent requires transformational leadership and mechanisms to fast-track policy and regulatory reforms to put in place the enabling environment needed to enhance the confidence of investors and leverage limited public resources against a background of competing demands for resources to mobilize the needed investments from the private sector. This requires transformational leadership and mechanisms to address key issues, including, among others:

- policy and regulatory reforms covering generation, transmission and distribution
- strong institutions and enhanced bankability of utilities
- cost reflective tariffs and subsidy reform
- clear, structured and transparent procurement plans for long term investments and level playing field for all market participants
- rule of law and a transparent and accessible legal system
- promotion of innovation and use of digitalization for robust grid and decentralised systems
- responding to climate change and enhanced access through investment in interconnections, strong and climate resilient grids for cross border trade with higher shares of renewables

Enhancing energy access and climate ambition in Africa through clean energy investments: The "SDG7 Initiative for Africa"

Investments are needed to address the high deficit in energy access in Africa and to capitalize on the challenges posed by climate change to spur inclusive and resilient economies. But the challenge of realizing these investments requires new and innovative approaches to leverage limited public resources against a background of competing demands for resources so that financing can be mobilized, particularly from the private sector. ECA conceived the "SDG7 Initiative for Africa" to achieve this. The initiative brings together countries, financiers

and developers of clean-energy projects to align their interests and to combine scale and speed to fast-track financing from the private sector for deployment of clean-energy projects in Africa. The initiative provides the mechanism through which the private sector can play a key role in supporting countries to close their deficit gap in energy access, meet increasing energy demand and contribute to climate action and ambition through enhanced nationally determined contributions to climate action (NDCs) under the Paris Agreement.

To make the investments happen with multiple wins, the "SDG7 Initiative for Africa" is based on three key pillars of sustainability, governance and finance (see figure 5).

- The pillar of sustainability supports the achievement of the Sustainable Development Goals (SDGs) through long-term financing for clean energy solutions, environmental sustainability and business sustainability, with the following values:
 - ✓ Clean power and other clean-energy programmes, including transport fuels and electric mobility, managing and transforming otherwise flared gas, and smart cities
 - ✓ An enabling environment which allows countries to honour their commitments to climate action and meet objectives in access to energy.
- The pillar of governance ensures adherence to responsible investment principles such as those promoted by the United Nations-supported Principles for Responsible Investment, covering environmental, social and governance factors, with the following benefits:
 - ✓ Investments in transmission and interconnections infrastructure to enhance the business case for generation assets
 - ✓ Political support and prioritization of national and regional projects.
- Finally, the pillar of finance mobilizes private-sector finance through bonds issued in capital markets and putting in place de-risking instruments to fast-track investments for a bundle of clean-energy projects covering different countries and technologies. The key values are:
 - ✓ Support for project preparation for enhanced bankability
 - ✓ Technical and regulatory support to countries, including capacity development (regulators, utilities and project sponsors)
 - ✓ Bankable project pipeline
 - ✓ 10,000 MW of clean energy capacity deployed over 5 years.

resources

Africa

The "SDG7 Initiative for Africa"

Objective

To crowd-in private-sector financing for clean energy to energize sustainable development in Africa faster and better, as well as to strengthen and upgrade transmission systems.

All parties to the initiative sign up to the core principles of sustainability and governance.

		Three pilla	rs				
Sustainability:		Governance:		Finance:	Finance:		
Supports achiever Sustainable Devel (SDGs) through le financing for clear solutions, environ sustainability and sustainability	lopment Goals ong-term n energy mental	Adheres to responsinvestment principathose promoted by Nations-supported for Responsible Incovering environments social and governations.	les such as the United Principles vestment, ental,	Mobilizes private-sector finance through bonds issued in capital markets and putting in place risk-mitigation instruments to fast-track investments for a bundle of clean energy projects covering different countries and technologies.			
		LEVERAG	E				
World - Experiences of renowned major clean energy project expertise and developers in		Political will and leadership in a number of African	Big portfolio of announced renewable		Declining costs of renewable energy		

countries

	Value addition									
Clean energy programmes, including transport fuels and electric mobility, managing and transforming otherwise flared gas, and smart cities An enabling environment which allows countries to honour their commitments to climate action and meet access objectives:	Investments in transmission and interconnections infrastructure to enhance the business case for generation assets Political support and prioritization of national and regional projects	Support for project preparation for enhanced bankability Technical and regulatory support to countries, including capacity development (regulators, utilities and project sponsors) Bankable pipeline of 10,000 MW of clean energy projects deployed over 5 years								

energy projects technologies

Indicative strategic partners

United Nations Global Compact, PIMCO, Enel, Development Bank of Southern Africa, Africa50, NSIA, China Three Gorges, among others

Indicative finance structuring options

Standalone option

Senior tranche

Public SDG Eurobond

Publicly traded, modest liquidity
70% of capital requirement

Backed by cash flows from a diversified pool of projects

Equity or subordinated capital

Sovereign support, private investors

Privately held position, no liquidity
30% of capital requirement
Provides credit support to senior lenders

Insurer option

Senior tranche

- Public SDG Eurobond

Mezzanine tranche

- Institutional capital

Equity or subordinated capital

- Sovereign support, private investors

Publicly traded, modest liquidity

30% of capital requirement

Backed by cash flows from a diversified pool of projects

Potentially wrapped by political risk insurance providers or development finance institutions Subordinated debt with hold-to maturity intention

40% of capital requirement

Wrapped by political risk insurance providers or development finance institutions

Privately held position, no liquidity
30% of capital requirement
Provides credit support to lenders

Development bank option

Senior tranche

- Public SDG Eurobond

A Loan

- Development bank

B Loan

- Asset manager

Equity or subordinated capital

- Sovereign support, private investors

Publicly traded, modest liquidity

30% of capital requirement

Backed by cash flows from a diversified pool of projects

Subordinated debt with intention to hold to maturity

40% of capital requirement

Privately held position, no liquidity

30% of capital requirement

Provides credit support to lenders

Staying the course, ensuring progress

In the first instance, the "SDG7 Initiative for Africa" aims to mobilize private-sector investments for over 10,000 MW of renewable energy projects (geothermal, hydro, wind and solar) in Africa by 2025. In subsequent stages the initiative will address energy efficiency, decarbonization of the energy system in all end-use cases, gas flaring, and digitalization and decentralization for enhanced access.

23

